



Local officials' assessments of Michigan's current direction and state government performance

Findings from the Spring 2018
Michigan Public Policy Survey (MPPS)

August 20, 2018 2018 MAC-MCMCFC Annual Conference

Presentation Outline

- Brief overview of the Michigan Public Policy Survey (MPPS)
- Trends of local government officials' views on:
 - ✓ Whether the state of Michigan is headed in the right direction or is off on the wrong track
 - ✓ Governor Snyder's job performance
 - ✓ The Michigan Legislature's job performance





Background: The MPPS

- A census survey all 1,856 Michigan counties, cities, villages, and townships
- Respondents chief elected and appointed officials
- Administered online and via hardcopy
- **Topics** wide range, such as fiscal health, budget priorities, roads, public safety, planning and zoning, economic development, intergovernmental cooperation, service privatization, employee policies, labor unions, environmental sustainability, Great Lakes, citizen engagement, much more.





MPPS is not a typical opinion poll

- 70+% regular response rates
 - -- in Spring 2018: 78% of counties
- Transparency
 - -- Questionnaires online
 - -- Pre-run data tables online
 - -- Sharing of (anonymized) datasets with other researchers
- Expert advisors on questionnaire content
- Research partnership with Michigan local government associations
 - -- MAC, MML, & MTA
- Borrowing from other proven sources such as NLC and ICMA



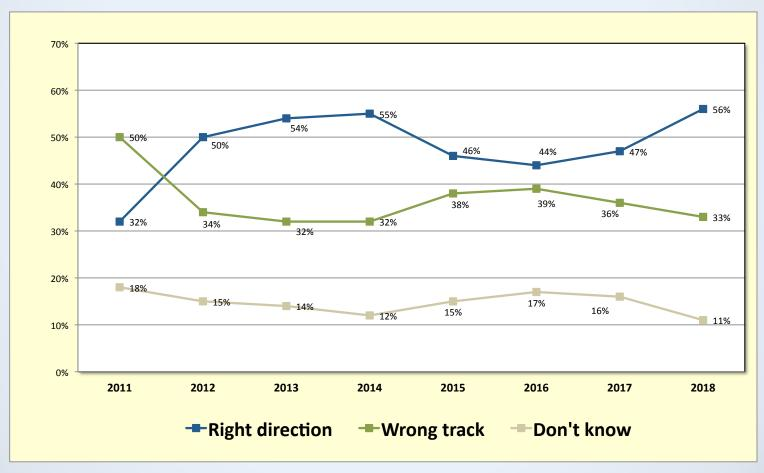


Presentation Outline

- Brief overview of CLOSUP and the Michigan Public Policy Survey (MPPS)
- Trends of local government officials' views on:
 - ✓ Whether the state of Michigan is headed in the right direction or off on the wrong track
 - ✓ Governor Snyder's job performance
 - ✓ The Michigan Legislature's job performance

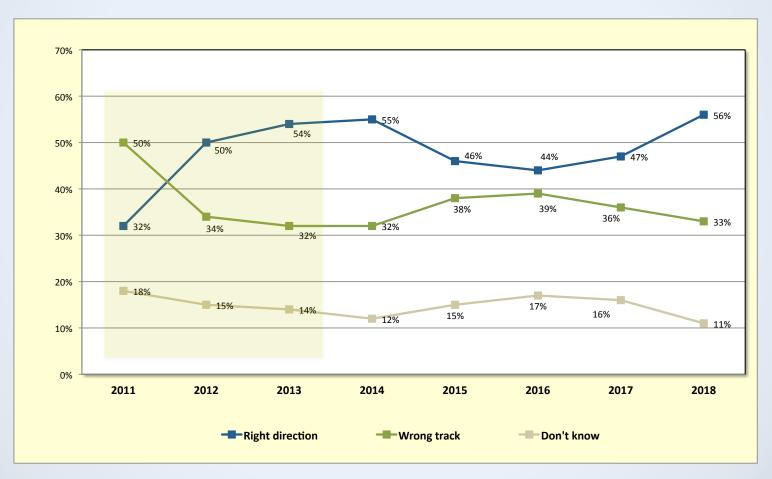






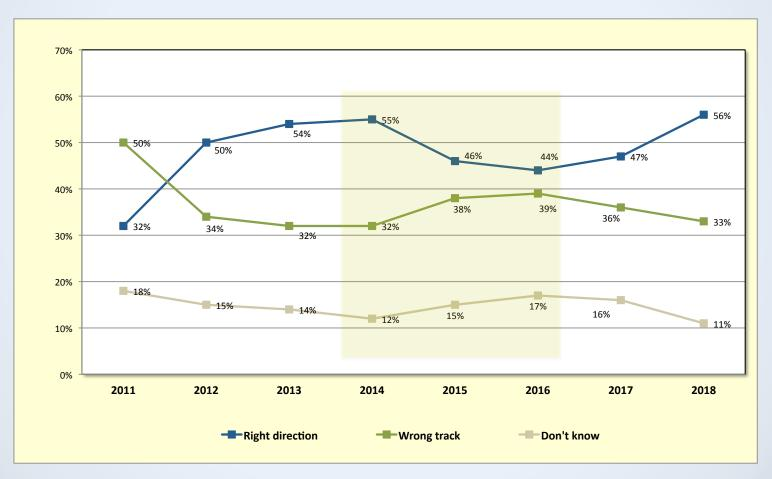






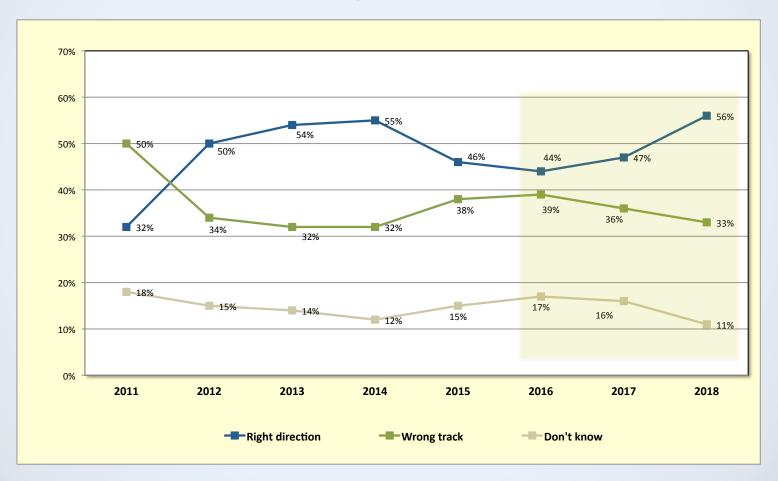








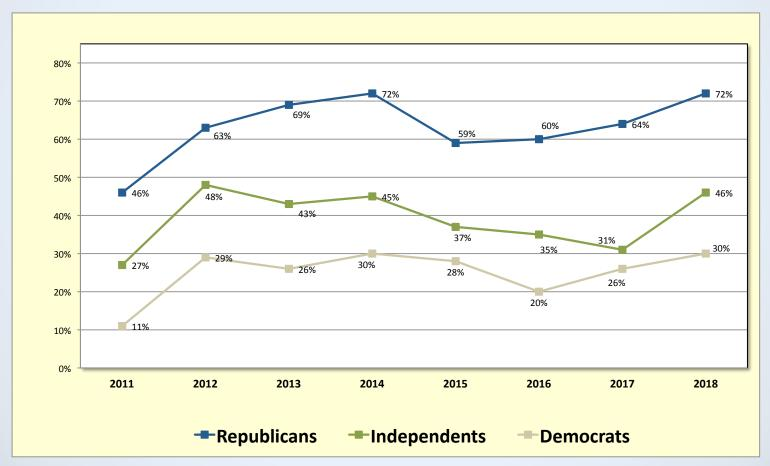








Percentage of local officials who say Michigan is headed in "the right direction"

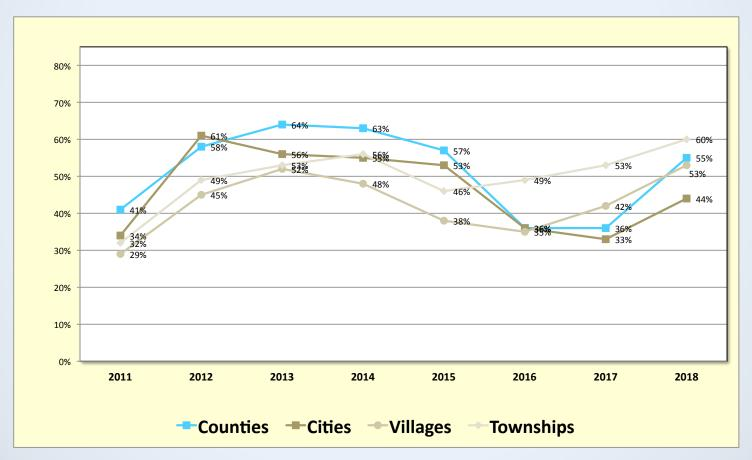






Percentage of local officials who say Michigan is headed in "the right direction"

(by jurisdiction type)

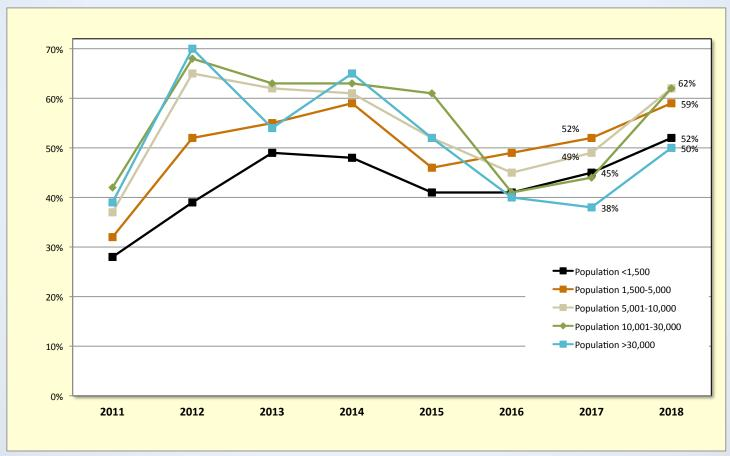






Percentage of local officials who say Michigan is headed in "the right direction"

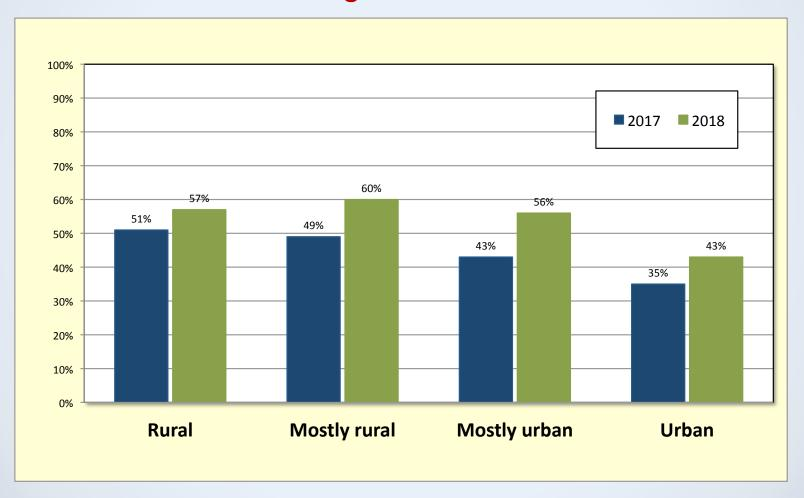
(by jurisdiction size)







Percentage of local officials who say Michigan is headed in "the right direction"





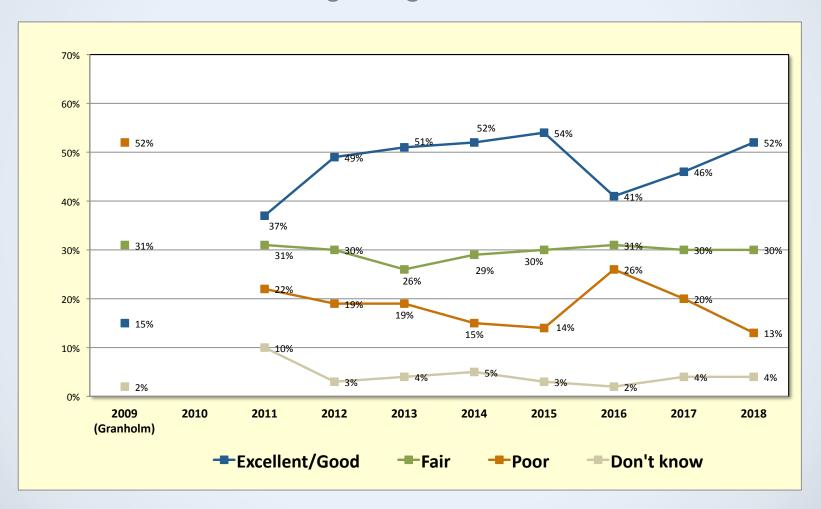


Presentation Outline

- Brief overview of CLOSUP and the Michigan Public Policy Survey (MPPS)
- Trends of local government officials' views on:
 - ✓ Whether the state of Michigan is headed in the right direction or off on the wrong track
 - ✓ Governor Snyder's job performance
 - ✓ The Michigan Legislature's job performance

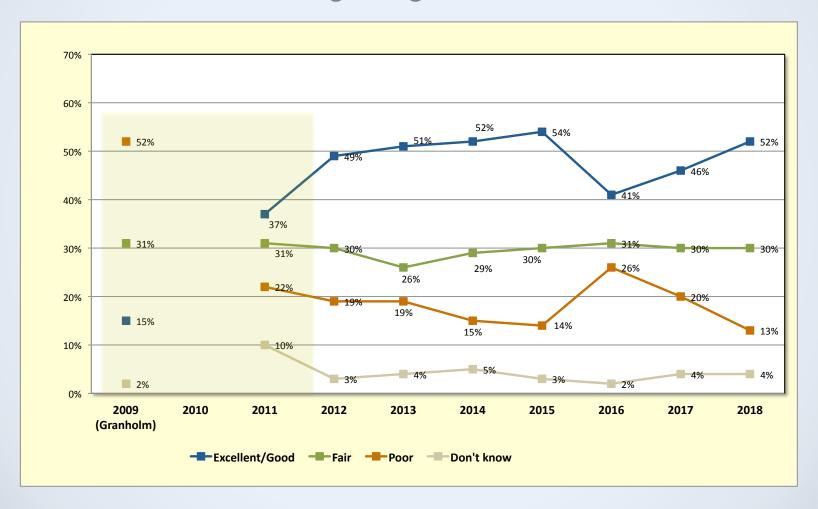






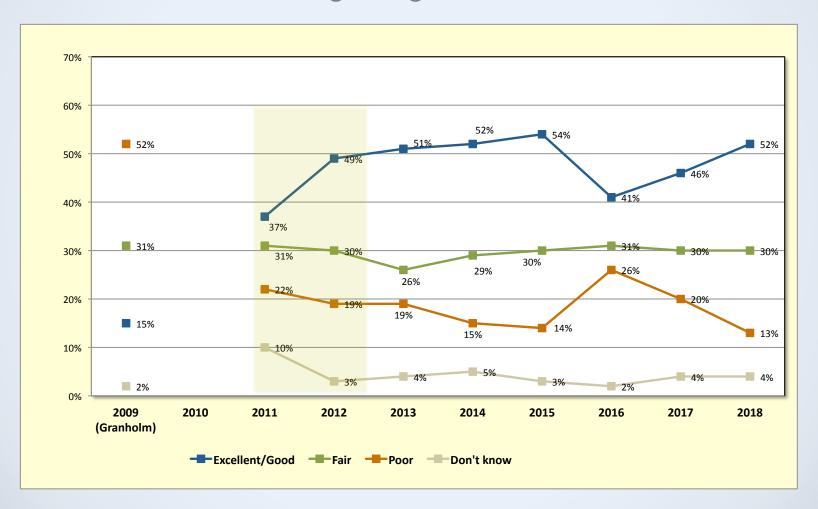






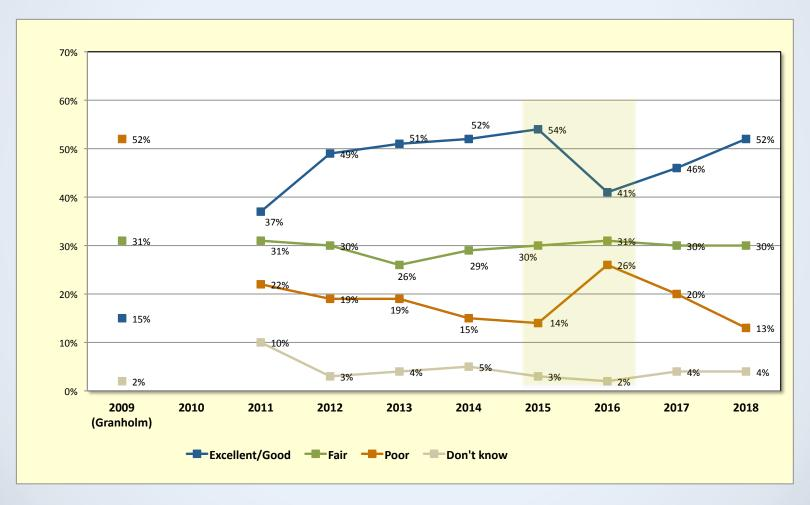






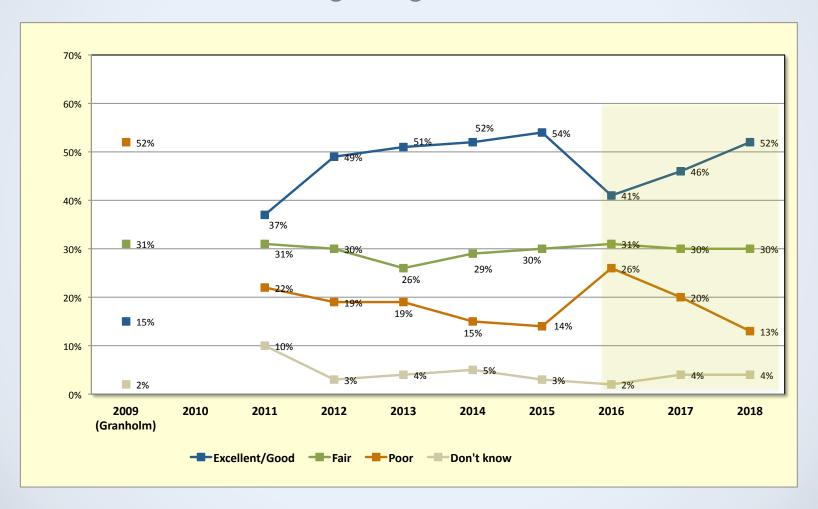










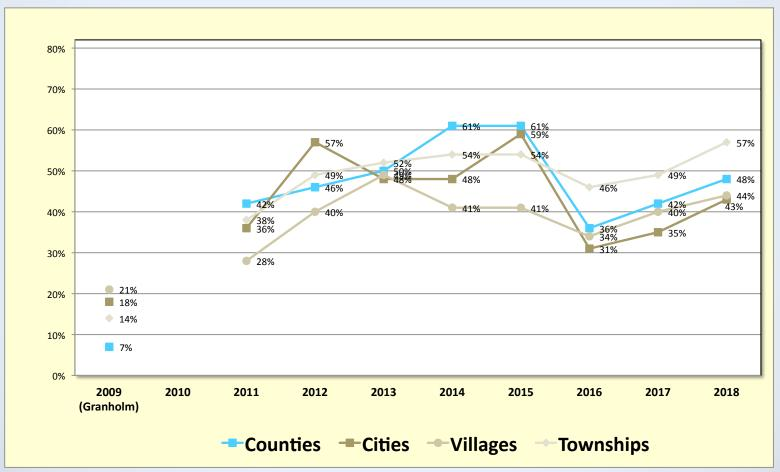






Percentage of local officials who say Governor Snyder's performance is "excellent" or "good"

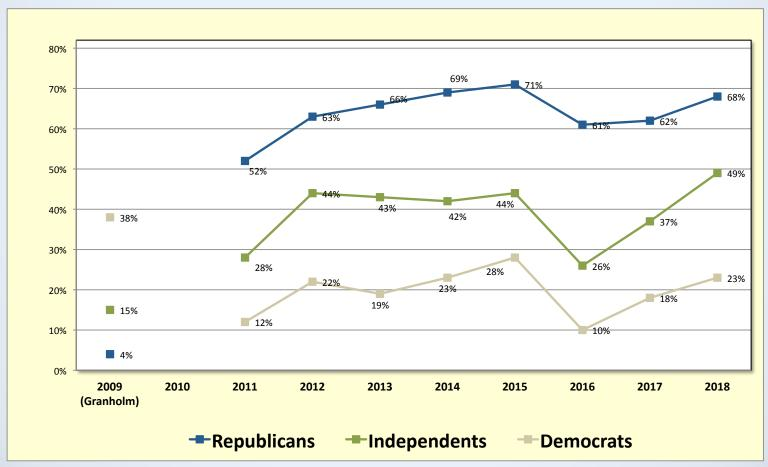
(by jurisdiction type)





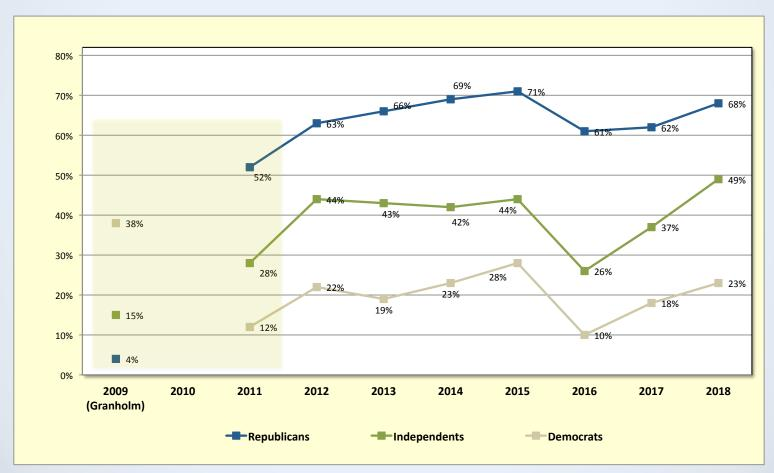


Percentage of local officials who say Governor Snyder's performance is "excellent" or "good"





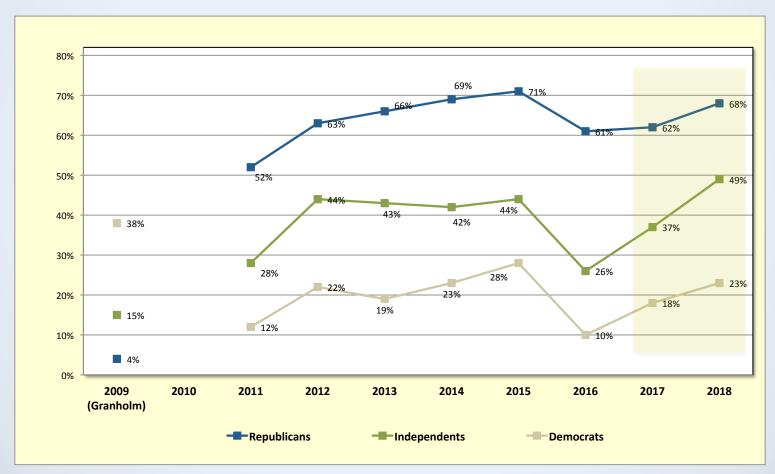
Percentage of local officials who say Governor Snyder's performance is "excellent" or "good"







Percentage of local officials who say Governor Snyder's performance is "excellent" or "good"



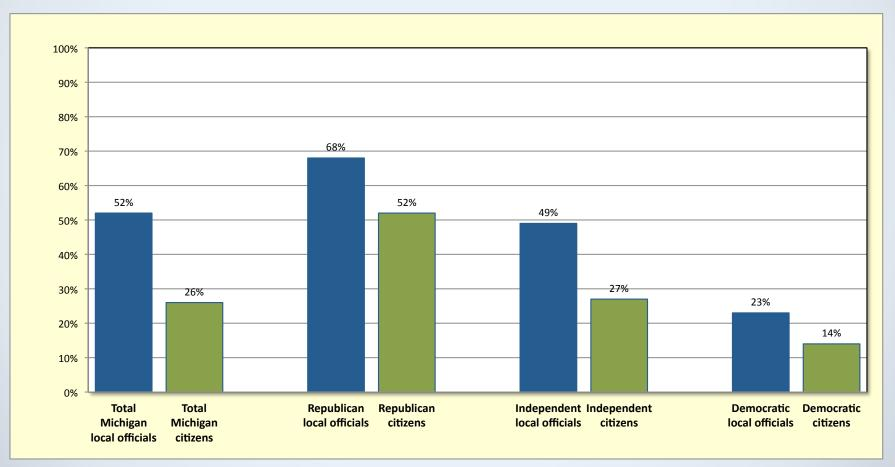




Local officials more positive on Governor Snyder than citizens are

Percentage of local officials who say Governor Snyder's performance is "excellent" or "good"

(by 2018 MPPS (officials) vs. 2018 SOSS (citizens))







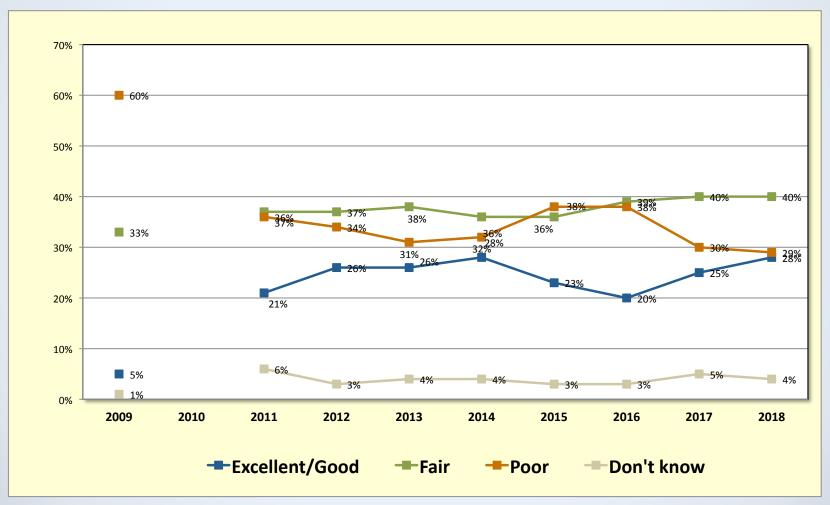
Presentation Outline

- Brief overview of CLOSUP and the Michigan Public Policy Survey (MPPS)
- Trends of local government officials' views on:
 - ✓ Whether the state of Michigan is headed in the right direction or off on the wrong track
 - ✓ Governor Snyder's job performance
 - ✓ The Michigan Legislature's job performance





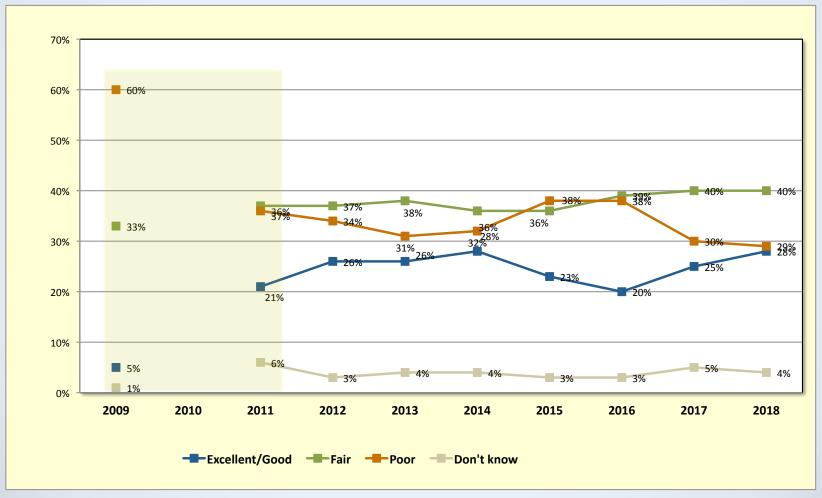
How would you **rate** the way **the Michigan Legislature** is performing its job?







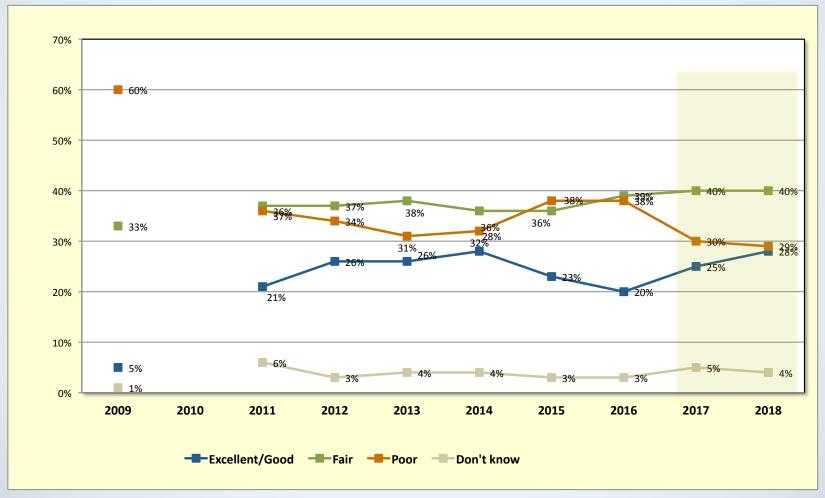
How would you **rate** the way **the Michigan Legislature** is performing its job?







How would you **rate** the way **the Michigan Legislature** is performing its job?

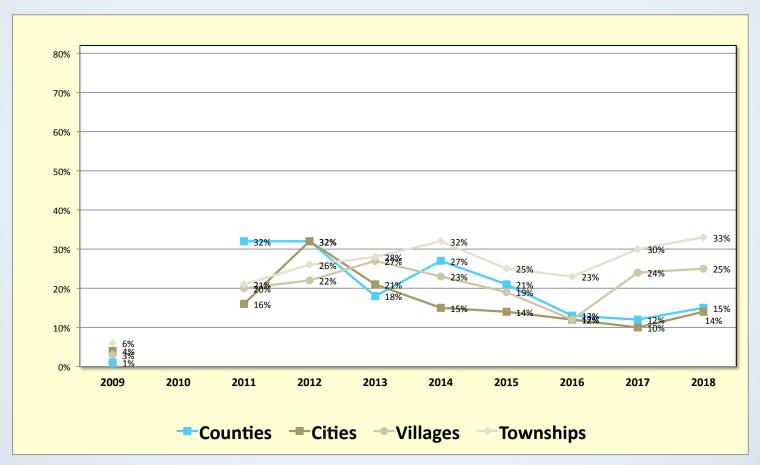






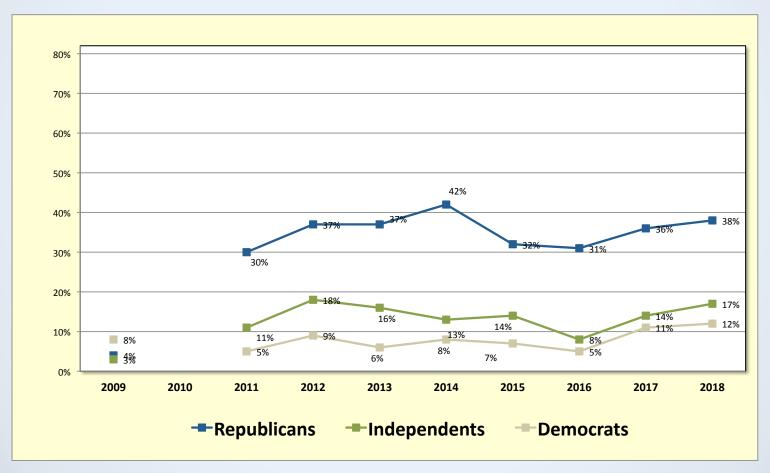
Percentage of local officials who say the Michigan Legislature's performance is "excellent" or "good"

(by jurisdiction type)





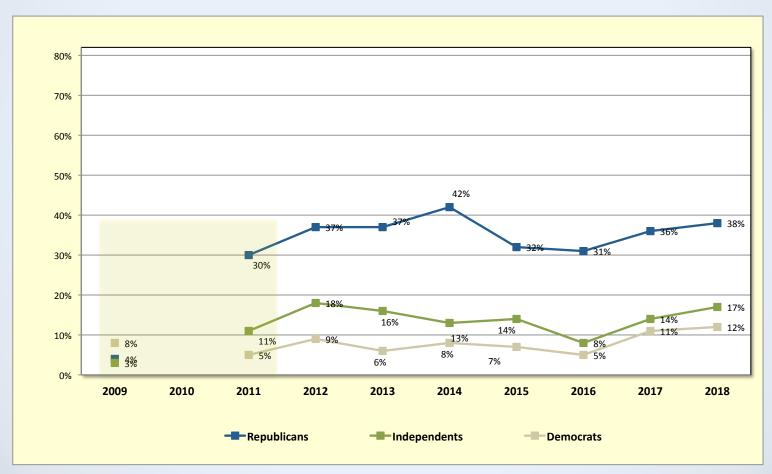
Percentage of local officials who say the Michigan Legislature's performance is "excellent" or "good"







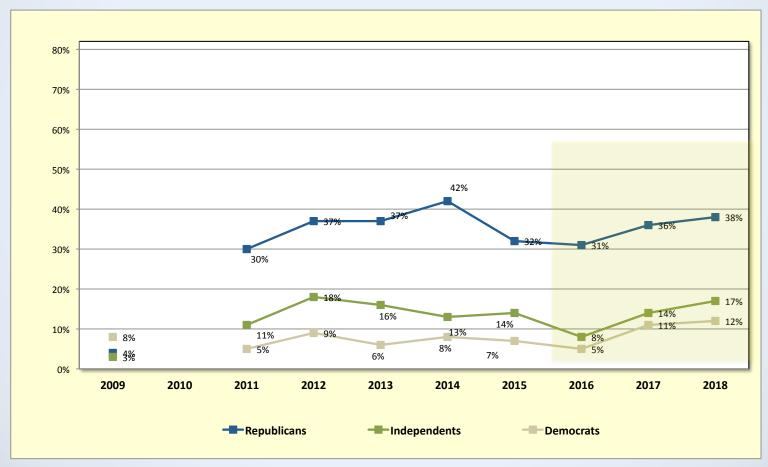
Percentage of local officials who say the Michigan Legislature's performance is "excellent" or "good"







Percentage of local officials who say the Michigan Legislature's performance is "excellent" or "good"







Michigan local officials' views on the state's direction, the Governor, and the Legislature Summary

- For the second straight year, the percentage of Michigan's local leaders who are optimistic about the state's direction has increased, with over (56%) saying Michigan is headed in the right direction (among county officials, 55%).
- Local leaders' positive job approval ratings for Governor Rick Snyder have risen for the second year in row as well, to 52% (and 48% among county officials). But although 68% of Republican officials say he's doing an "excellent" or "good" job, 49% of Independents and 23% of Democrats say the same.
- Performance ratings for the Michigan Legislature trail both other metrics (15% of county officials rate it positively).





What else does the MPPS have to offer?

- Upcoming reports from the Spring 2018 wave:
 - ✓ Local government fiscal health
 - ✓ Medical marijuana regulation
 - ✓ Local poverty issues and policies
 - ✓ Intra-governmental relationships on elected Boards and with staff
- Customized data analysis
- Looking for your input on future survey topics









The Michigan Public Policy Survey (MPPS)

Web: www.closup.umich.edu

Email: closup-mpps@umich.edu

Twitter: @closup